The European Research Council







"....to reinforce the excellence, dynamism and creativity of European research"

FP7 & H2020 Legal Basis



ERC in the H2020 Structure



The HORIZON 2020 main components:

- **Excellent Science**
 - → World class science is foundation of technologies, jobs, well-being
 - Europe needs to develop, attract, retain research talent
 - → Researchers need access to the best infrastructures
- Industrial leadership
- Societal challenges

Excellent Science:

- European Research Council (budget under H2020: € 13 billion)
- Future and Emerging Technologies
- Marie Skłodoswka Curie Actions
- Research Infrastructures



What is the ERC?



Established by the European Commission

The ERC supports excellence in frontier research through a bottom-up, individual-based, pan-European competition

Strategy

- Support for the individual scientists no networks!
- Global peer-review
- No predetermined subjects (bottom-up)
- Support of frontier research in all fields of science and humanities

egislation

- Scientific governance: independent Scientific Council with 22 members including the ERC President; full authority over funding strategy and evaluation
- Support by the ERC Executive Agency (autonomous)
- Scientific quality as the only criterion aiming for excellence

Scientists in the Driver's Seat



BOURGUIGNON Jean-Pierre



BOCK Klaus



Vice-President

KONDOROSI Eva



STOKHOF Martin



BOVOLENTA Paola



BUCKINGHAM Margaret



CLARK Christopher



CRONE Eveline DONALD Athene



JAJSZCZYK Andrzej



JUNGWIRTH



KRAMER Michael MEHLHORN Kurt



ROMANOWICZ



STENSETH Nils SUPERTI-FURGA



TAVERNARAKIS Nektarios



THORNTON Janet



VERNOS Isabelle



Chr.

VEUGELERS Reinhilde



Giulio

WIEVIORKA Michel



ZWIRNER Fabio



ERC Grant Schemes



Established by the European Commission

Starting Grants

starters (2-7 years after PhD) up to € 1.5 Mio for 5 years

Consolidator Grants

consolidators (7-12 years after PhD) up to € 2 Mio for 5 years

Advanced Grants

track-record of significant research achievements in the last 10 years up to € 2.5 Mio for 5 years

Proof-of-Concept

bridging gap between research - earliest stage of marketable innovation up to €150,000 for ERC grant holders

Synergy Grants (re-launched 2018)

2 – 4 Principal Investigators up to € 10.0 Mio for 6 years



Evaluation Panel Structure (WP2018)



European Research Cour

Established by the European Commission

Life Sciences

- LS1 Molecular Biology, Biochemistry,
 Structural Biology and Molecular Biophysics
- LS2 Genetics, 'Omics', Bioinformatics and Systems Biology
- LS3 Cellular and Developmental Biology
- LS4 Physiology, Pathophysiology and Endocrinology
- LS5 Neurosciences and Neural Disorders
- LS6 Immunity and Infection
- LS7 Applied Medical Technologies,
 Diagnostics, Therapies and Public Health
- LS8 Ecology, Evolution and Environmental Biology
- LS9 Applied Life Sciences, Biotechnology and Molecular and Biosystems Engineering

Physical Sciences & Engineering

- PE1 Mathematics
- PE2 Fundamental Constituents of Matter
- PE3 Condensed Matter Physics
- PE4 Physical and Analytical Chemical Sciences
- PE5 Synthetic Chemistry and Materials
- PE6 Computer Science and Informatics
- PE7 Systems and Communication Engineering
- PE8 Products and Process Engineering
- PE9 Universe Sciences
- PE10 Earth System Science

Social Sciences and Humanities

- SH1 Individuals, Markets and Organisations
- SH2 Institutions, Values, Environment and Space
- SH3 The Social World, Diversity, Population
- SH4 The Human Mind and Its Complexity
- SH5 Cultures and Cultural Production
- SH6 The Study of the Human Past

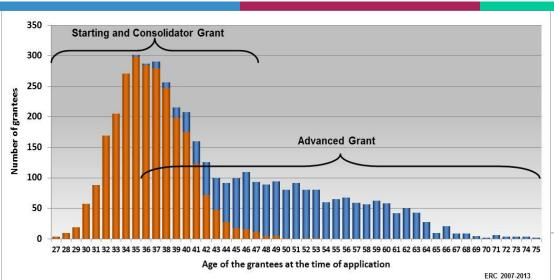


Country	Higher-Education Institution	No	StG	CoG	AdG	Total	LS	PE	SH	Тор
UK	University of Cambridge	1	90	34	78	202	71	96	35	•
UK	University of Oxford	2	78	35	80	193	56	79	58	European
UK	University College London	3	76	26	47	149	58	44	47	Institutions
CH	Swiss Federal Institute of Technology Lausanne (EPFL)	4	59	15	50	124	33	88	3	Hosting
	Weizmann Institute	5	62	23	36	121	70	49	2	ERC
CH	Swiss Federal Institute of Technology Zurich (ETH Zurich)	6	48	7	65	120	36	79	5	Grantees
IL	Hebrew University of Jerusalem	7	58	15	37	110	48	44	18	
UK	University of Edinburgh	8	42	14	38	94	30	38	26	by Funding
	Imperial College	9	52	13	23	88	29	57	2	Schemes
	University of Amsterdam	10	43	14	22	79	7	24	48	
DK	University of Copenhagen	11	36	19	19	74	33	27	14	ERC calls 2007-2016
	University of Munich (LMU)	12	35	4	33	72	32	23	17	and StG2017
	Tel Aviv University	12	46	10	16	72	31	33	8	
	University of Leuven	13	38	10	21	69	18	35	16	Current signatories
	University of Bristol	14	27	7	29	63	11	39	13	of the grant
	University of Zurich	15	27	9	25	61	32	13	16	agreement
	Delft University of Technology	16	32	12	16	60	8	46	6	5
	University of Helsinki	17	30	9	19	58	35	15	8	Data as of 21/08/2017
	Leiden University	17	30	10	18	58		23	35	21/00/2017
	Utrecht University	18	26	16	15	57	10	26	21	
	Radboud University Nijmegen	18	33	9	15	57	21	14	22	
	Technion - Israel Institute of Technology	19	36	6	12	54	17	36	1	
UK	University of Manchester	20	22	8	20	50	10	32	8	
Country	Research Organisation	No	StG	CoG	AdG	Total	LS	PE	SH	
	National Centre for Scientific Research (CNRS)	1	215	83	94	392	112	233	47	
	Max Planck Society	2	96	21	82	199	100	87	12	
	Helmholtz Association of German Research Centres	3	62	28	25	115	71	43	1	
	National Institute of Health and Medical Research (INSERM)	4	43	24	25	92	86	3	3	
	French Alternative Energies and Atomic Energy Commission	5	43	5	16	64	9	53	2	
ES	Spanish National Research Council (CSIC)	6	29	17	17	63	19	37	7	

Priority to Young Scientists



Established by the European Commission



+ 30 000 PhD and post-doc researchers working in ERC teams.

Reported team members (2015)

head count (1901 projects; almost 14,000 team members)

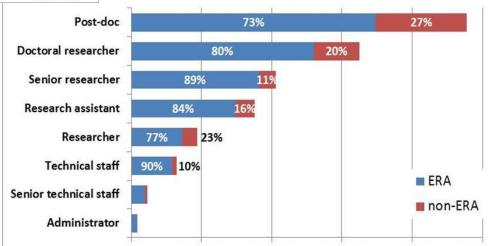
Two-thirds of ERC grants to early-stage Principal Investigators.

Horizon 2020

European Union funding

for Research & Innovation





2000

3000


4000


5000


1000

'ERC-Open to the World'









Attracting Researchers to Europe



Established by the European Commission

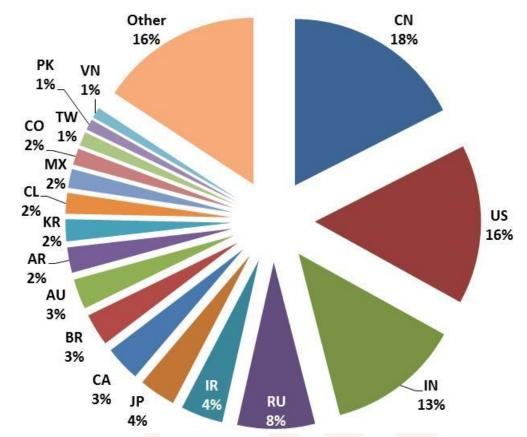
Nationality of ERC project teams (PIs not included) Analysis of **1,901** Starting and Advanced Grants

EU: 71%

Assoc. Countries: 10%

non-ERA: 17% unknown: 2%

In all ERC grants
+ 9,000 non-ERA team members
most from
China, US, India, and Russia





After 10 Years, a Success Story





Over **7,500** top researchers funded since the ERC's creation in 2007



Over **90,000** articles from ERC projects published in prestigious scientific journals



Over **50,000** researchers and other professionals employed in ERC research teams



738 research institutions hosting ERC grantees – universities, public or private research centres in the EU or associated countries



€ 13 billion

ERC budget for 2014-2020 under Horizon 2020



nationalities of grant holders



INTERNATIONAL PARTICIPATION TO ERC



Attracting Researchers from Outside Europe



Flexibility

- Additional "start-up" funding for scientists moving to Europe (EUR 500 000 for Starting, EUR 750 000 for Consolidator and EUR 1 Million for Advanced grantees)
- Grantee can keep affiliation with home institute outside Europe ("significant part" of work time in Europe, at least 50%)
- Team members can be based outside Europe
- Grantee can move within Europe with the grant

Accompanying measures

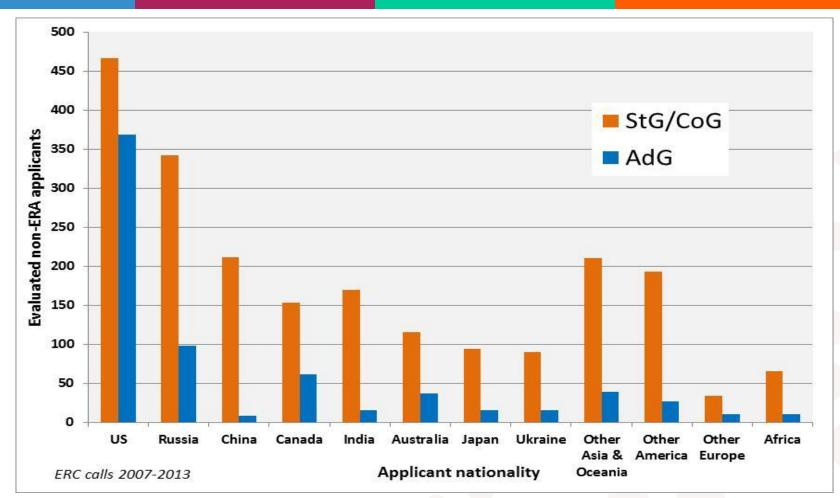
 Several European countries/host institutions assist applicants and reward grantees with top-up funds



FP7 ERC 2007-2013 Evaluated Proposals from non-ERA Nationals



European Research Council

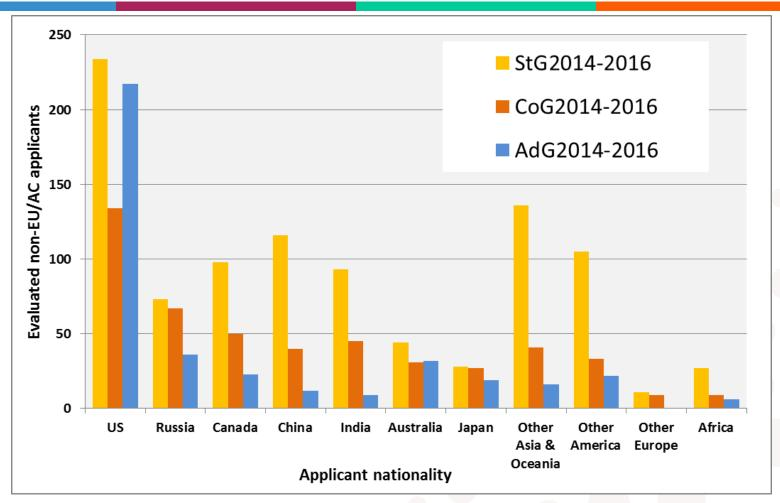




ERC Calls 2014-2016 Evaluated Proposals from non-EU/AC Nationals

European Research Council

erc



38 Non-EU/AC Nationalities



Almost 8% of all ERC grants to principal investigators of non-EU/AC nationality

Non-EU/AC Principal Investigators	Starting and Consolidator grants	Advanced grants	Total grants
USA	153	93	246
Canada	56	10	66
Russia	38	9	47
India	41	2	43
Australia	33	6	39
Japan	23	6	29
China	27	0	27
New Zealand	10	6	16
Argentina	13	0	13
Other	62	8	70
Total	456	140	596



The European Research Council



- More information: erc.europa.eu
- National Contact Point: erc.europa.eu/national-contactpoints
- Sign up for news alerts: erc.europa.eu/keep-updated-erc
- Follow us on
 - f

www.facebook.com/EuropeanResearchCouncil

7

twitter.com/ERC_Research

in

www.linkedin.com/company/european-research-council



Thank you for your attention



Established by the European Commission



Key figure

7,000 top researchers funded

50,000

researchers & other professionals hired in ERC teams

with €12 billion



Open to the World

9

international initiatives for non-EU talent to join ERC teams



Breakthroughs

73%

of completed projects led to breakthroughs/major advances



Prestigious prizes, e.g.

Prizes

6

Nobel Prizes Fields Medals



Scientific impact

> 5,500

articles among 1% most cited scientific journals



ERC as model

15

EU countries set up ERC-like structures/funding schemes

