

Rijksdienst voor Ondernemend Nederland



### Netherlands' perspective on international R&D cooperation

Peter Wijlhuizen Netherlands Embassy Seoul



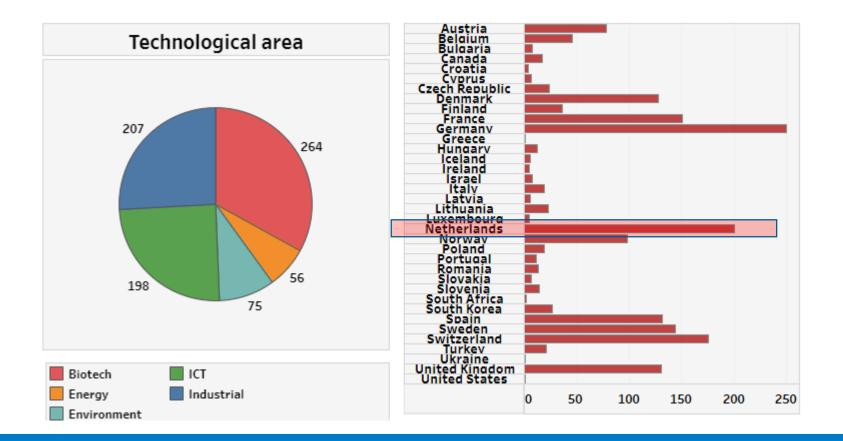




## Not doing bad in int'l cooperation

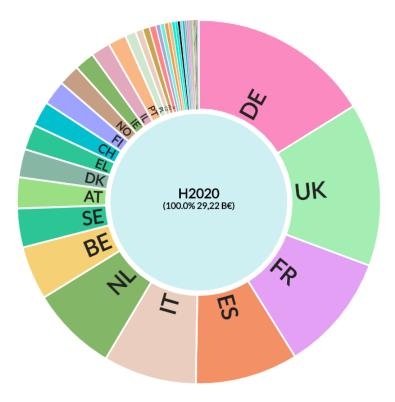


## Eurostars-2: number of projects





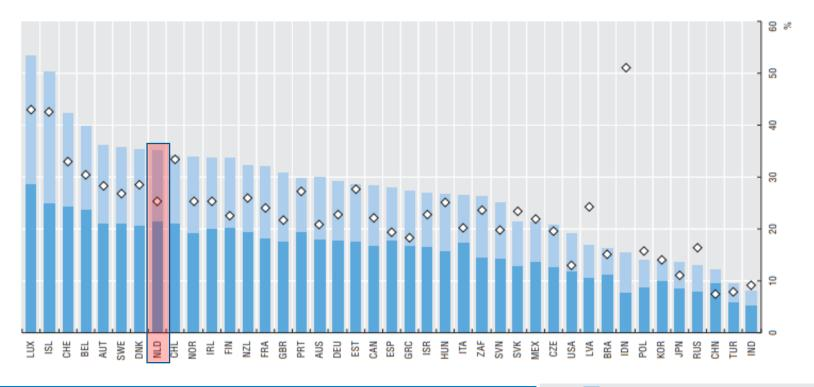
## H2020 participation



h2020viz.vinnova.se Source: signed proiects. eCORDA H2020 database. March 6. 2018



# International scientific collaboration, 2015



Source: OECD

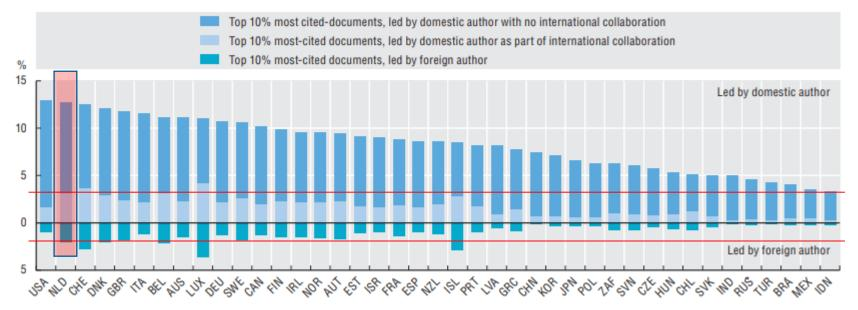
Domestic-led international collaboration Foreign-led international collaboration

Percentage of international collaboration, 2005



#### Top 10% most-cited documents and patterns of international collaboration, 2015

Domestic and foreign-led top cited, as a percentage of all documents, fractional counts



Source: OECD calculations based on Scopus Custom Data, Elsevier, Version 4.2017; and 2015 Scimago Journal Rank from the Scopus journal title list (accessed June 2017), July 2017. StatLink contains more data. See chapter notes

StatLink and http://dx.doi.org/10.1787/888933618821



### Subsidies

- Various tax incentives for R&D
- Tax incentives for using IP
- Various program by government agencies
- No bilateral subsidies



### Dutch mind set

- Strategy after discussion among all stakeholders; projects are bottom-up
- Thinking internationally from the start
- Innovation is working on the next step
- Aim for win-win



### • Contact:

- Peter Wijlhuizen: pw@nost-korea.com, 02-311-8609
- Jeong Eun Ha: jeha@nost-korea.com, 02-311-8623
- Blog: hollandinno.blog.me